HOW TO PAY A CERTAIN AMOUNT TO THE UNIVERSITY OF FLORENCE

The payment shall be made through PagoPA, the new payment method, introduced by the Code of Digital Administration and by D.L. 179/2012, which guarantees safe and reliable electronic payments towards the public administration (https://iris.rete.toscana.it/public/).

To pay the amount, you can easily follow these instructions: it is specified that the IRIS platform is not in English but it can be translated into the language of the foreign country where you are located by Google

Connect to: https://iris.rete.toscana.it/public/ and click Pagamenti Spontanei (Payments)



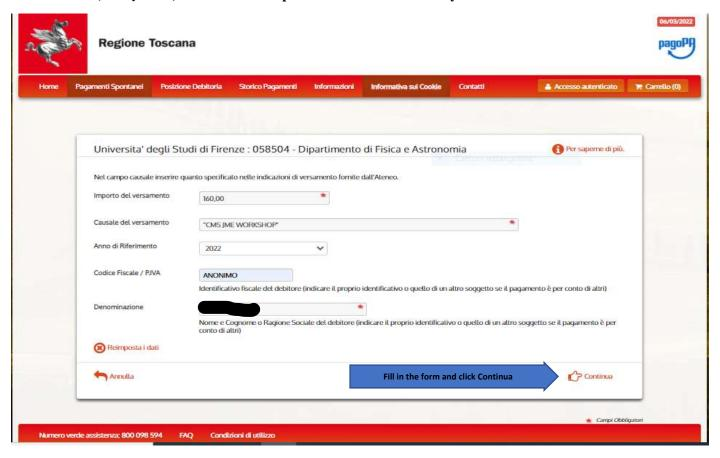
Click Università degli Studi di Firenze



<u>Click 058504</u> the number of Department concerned in the list of the page



Fill in the form. Please note: in the absence of a Codice Fiscale/P.IVA (VAT number) always write ANONIMO (anonymous) as in the example below. Double check your details and click Continua



Digit the control code and click Aggiungi al carrello (Add to cart)

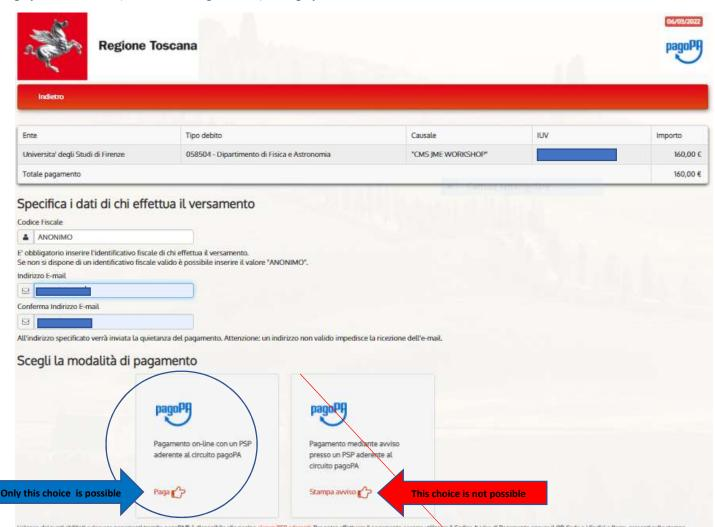


Check the details and if correct, click Paga (Pay). If not correct click Indietro (backward)



Insert ANONIMO in Codice Fiscale and your email address.

Then, choose the only payment method you can use because foreigners who are not in Italy, cannot print the payment notice (Avviso di Pagamento) and pay in cash.



Follow these instructions to proceed with Online payment:

Being a foreigner and not having a SPID code, click Entra con la tua email



Insert your email address and click Continua



Tick the "accetto la privacy policy" checkbox (I agree to privacy policy)



pagoPA - Informativa sulla privacy

INFORMATIVA SUL TRATTAMENTO DEI DATI PERSONALI

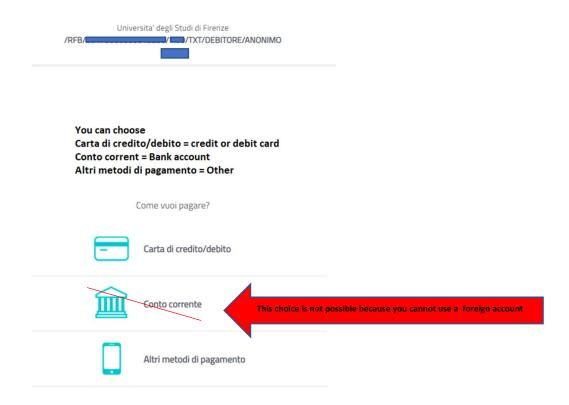
ai sensi degli artt. 13-14 del Regolamento (UE) 2016/679

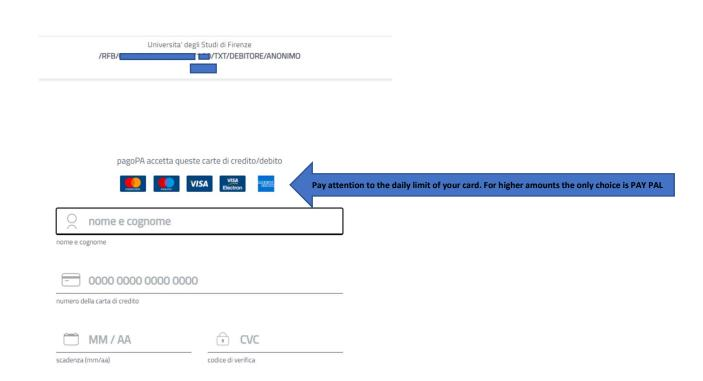
Cathina nettangol

Questa informativa privacy descrive come vengono trattati i dati personali di coloro che approdano al sito wisp2.pagopa.gov.it/ (il "Sito") per effettuare un pagamento tramite pagoPA. Il Sito ti permette (i) di essere avvisato per email in merito alle transazioni che effettuerai sul sistema pagoPA e, se deciderai di registrarti a pagoPA, (ii) di effettuare la registrazione a pagoPA, (iii) di memorizzare alcune modalità di pagamento, (iv) di visualizzare lo storico delle tue transazioni, nonche' (v) di recuperare la password e/o codice segreto da te scelti al momento della registrazione (di seguito il "Servizio").

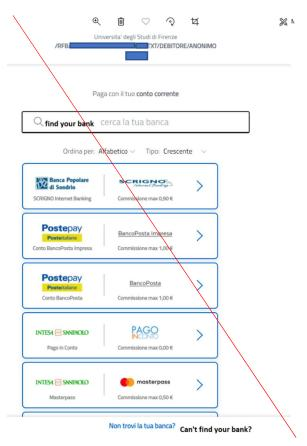


Click one of the following options





you cannot choose Conto corrente because these are the options for Italian banks



If you choose Other these are the options and, at the moment only PAY PAL – INTESA SAN PAOLO is available for payments from abroad

